

Regular Article - Theoretical Physics

Effective field theory analysis of the Coulomb breakup of the one-neutron halo nucleus $^{19}{\rm C}$

Pierre Capel^{1,a}, Daniel R. Phillips^{2,b}, Andrew Andis³, Mirko Bagnarol⁴, Behnaz Behzadmoghaddam⁵, Francesca Bonaiti^{1,6}, Rishabh Bubna⁷, Ylenia Capitani^{8,9}, Pierre-Yves Duerinck^{10,11}, Victoria Durant¹, Niklas Döpper¹², Aya El Boustani¹³, Roland Farrell¹⁴, Maurus Geiger¹², Michael Gennari^{15,16}, Nitzan Goldberg⁴, Jakub Herko¹⁷, Tanja Kirchner¹⁸, Live-Palm Kubushishi¹, Zhen Li¹⁹, Simone S. Li Muli¹, Alexander Long²⁰, Brady Martin²¹, Kamyar Mohseni²², Imane Moumene²³, Nicola Paracone⁸, Elad Parnes⁴, Beatriz Romeo²⁴, Victor Springer²⁵, Isak Svensson²⁶, Oliver Thim²⁶, Nuwan Yapa³

- ¹ Institut für Kernphysik, Johannes Gutenberg-Universität Mainz, 55099 Mainz, Germany
- ² Institute of Nuclear and Particle Physics and Department of Physics and Astronomy, Ohio University, Athens, OH 45701, USA
- ³ Department of Physics, North Carolina State University, Raleigh, NC 27695-8202, USA
- ⁴ Racah Institute of Physics, Hebrew University Of Jerusalem, 9190401 Jerusalem, Israel
- ⁵ Department of Physics, University of Tehran, P.O. Box 14395-547 Tehran, Iran
- ⁶ PRISMA+ Cluster of Excellence, Johannes Gutenberg-Universität Mainz, 55099 Mainz, Germany
- ⁷ Helmholtz-Institut für Strahlen- und Kernphysik, Rhenish Friedrich Wilhelm University, 53115 Bonn, Germany
- ⁸ Dipartimento di Fisica, Università di Trento, 38123 Trento, Italy
- ⁹ INFN-TIFPA Trento Institute for Fundamental Physics and Applications, 38123 Trento, Italy
- ¹⁰ Physique Nucléaire et Physique Quantique (CP 229), Université libre de Bruxelles, 1050 Brussels, Belgium
- ¹¹ Institut Pluridisciplinaire Hubert Curien (IPHC), CNRS/IN2P3, Université de Strasbourg, 67037 Strasbourg, France
- ¹² Physics Department, Technische Universität München, 85748 Garching, Germany
- ¹³ Departamento de Física Atómica, Molecular y Nuclear, Universidad de Sevilla, 41012 Seville, Spain
- ¹⁴ Department of Physics, University of Washington, Seattle, WA 98195-1560, USA
- ¹⁵ Department of Physics and Astronomy, University of Victoria, Victoria, BC V8P 5C2, Canada
- ¹⁶ TRIUMF, Vancouver, BC V6T 2A3, Canada
- ¹⁷ Department of Physics and Astronomy, University of Notre Dame, Notre Dame, IN 46556, USA
- ¹⁸ Institut für Kernphysik, Technische Universität Darmstadt, 64289 Darmstadt, Germany
- ¹⁹ Laboratoire de Physique des Deux Infinis Bordeaux (LP2I Bordeaux), Université de Bordeaux, CNRS/IN2P3, 33175 Gradignan cedex, France
- ²⁰ Department of Physics, The George Washington University, Washington 20052, DC, USA
- ²¹ Department of Physics and Astronomy, University of Iowa, Iowa City, IA 52242, USA
- ²² Department of Physics, Aeronautics Institute of Technology (ITA), DCTA, São José dos Campos, SP 12228-900, Brazil
- ²³ Galileo Galilei Institute, Istituto Nazionale di Fisica Nucleare (INFN), 50125 Florence, Italy
- ²⁴ Donostia International Physics Center (DIPC), 20018 Donostia-San Sebastiàn, Spain
- ²⁵ Institut für Theoretische Physik II, Ruhr-Universität, 44780 Bochum, Germany
- ²⁶ Department of Physics, Chalmers University of Technology, 412 96 Göteborg, Sweden

Received: 7 February 2023 / Accepted: 26 October 2023 © The Author(s) 2023

Communicated by Arnau Rios Huguet

Abstract We analyse the Coulomb breakup of ¹⁹C measured at 67*A* MeV at RIKEN. We use the Coulomb-Corrected Eikonal (CCE) approximation to model the reaction and describe the one-neutron halo nucleus ¹⁹C within Halo Effective Field Theory (Halo EFT). At leading order we obtain a fair reproduction of the measured cross section as a function of energy and angle. The description is insensitive to the choice of optical potential, as long as it accurately represents the size of ¹⁸C. It is also insensitive to the interior of the ¹⁹C

culations employing next-to-leading order Halo EFT descriptions of ¹⁹C: at this order the results for the Coulomb breakup cross section are completely insensitive to the choice of the regulator. Accordingly, this reaction can be used to constrain the one-neutron separation energy and ANC of ¹⁹C.

wave function. Comparison between theory and experiment

thus enables us to infer asymptotic properties of the ground

state of ¹⁹C: these data put constraints on the one-neutron

separation energy of this nucleus and, for a given binding

energy, can be used to extract an asymptotic normalisation

coefficient (ANC). These results are confirmed by CCE cal-

Published online: 20 November 2023

^a e-mail: pcapel@uni-mainz.de (corresponding author)

^b e-mail: phillid1@ohio.edu (corresponding author)

273 Page 2 of 11 Eur. Phys. J. A (2023) 59:273

1 Introduction

Measurements of nuclear reactions along several isotopic chains show that the neutron distribution becomes extended as the neutron dripline is approached [1,2]. This has led to the identification of "neutron halos": situations where a significant fraction of the neutron probability distribution resides in the classically forbidden region [3]. Up to Z=6 we already have examples of four-neutron halos, e.g., ⁸He, two-neutron halos, e.g., ¹¹Be, ¹⁹C.

This last nucleus demonstrates the striking features of a one-neutron halo. Following the dissociation of the halo neutron from the ¹⁸C core, the momentum distribution of either of these fragments is narrow [4–7], as one would expect from a spatially extended system. Moreover, the breakup cross section of this fragile structure is large [8–10]. This is particularly true on a heavy target such as Pb, for which the reaction is strongly Coulomb dominated. In that case an enhanced E1 strength is observed at low core-neutron relative energy, which is sometimes called the "pygmy dipole resonance". It is perhaps counter-intuitive that properties of the neutron distribution can be probed through an electromagnetic observable, but this significant low-energy E1 strength is a consequence of the extended neutron distribution dragging the center-of-mass of the halo away from the center-of-charge. It is thus related to the halo physics that yields a significant isotope shift in these systems—and this relation can be formalised through the non-energy-weighted sum rule. For s-wave one-neutron halos this physics is "universal" in the sense that it depends only on the one-neutron separation energy and the Asymptotic Normalisation Coefficient (ANC) of the ground-state wave function.

The Coulomb dissociation of 19 C was measured by Nakamura et al. at RIKEN at 67*A* MeV already in the last millenium [8,9]. The large E1 strength below 1 MeV outgoing relative energy of the 18 C-neutron system indicates the presence of a neutron halo. Comparison with models of the reaction implied that this is an *s*-wave halo, with a one-neutron separation energy $S_n = 530 \pm 130$ keV.

Halo Effective Field Theory (Halo EFT) provides a systematic way to analyse the Coulomb dissociation of one-neutron halos. (For a general introduction to Halo EFT and a review of the method's status as it stood in 2017, see Ref. [11].) Halo EFT expands the amplitude for the nuclear reaction in powers of the expansion parameter $R_{\rm core}/R_{\rm halo}$, where, in this case, $R_{\rm core}$ is the size of ¹⁸C, which amounts to approximately 2.5 fm, and $R_{\rm halo}$ is the size of the neutron halo in ¹⁹C, estimated to be about 6.5 fm. The calculation of Coulomb dissociation in Halo EFT confirms that the amplitude is universal at leading order, depending only on $S_{\rm n}$ and the charge-to-mass ratio of the target [11–13]. At next-to-leading order the asymptotic normalisation coefficient of the halo affects the amplitude. But, once $S_{\rm n}$ and the ANC are

fixed the amplitude is predicted—at least for s-wave halos—up to errors of order $\left(\frac{R_{\rm core}}{R_{\rm halo}}\right)^3$ in the Halo EFT expansion. In Ref. [13], Acharya and Phillips computed the photodissociation of 19C in Halo EFT and used the equivalent photon approximation to convert the photodissociation cross section of ¹⁹C into a Coulomb-breakup cross section. They extracted the value $S_n = 575 \pm 55 ({\rm stat.}) \pm 20 ({\rm EFT})$ MeV from the lowenergy (E < 1 MeV) and small-angle ($\theta < 2.2^\circ$) portion of the data from Ref. [8].

The reaction-theory employed in Ref. [13] was quite rudimentary. In this work we couple an EFT description of the ¹⁹C bound state to a more advanced treatment of the reaction on the ²⁰⁸Pb target that uses the Coulomb-Corrected Eikonal approximation (CCE) [14–16]. This approximation corrects the erroneous treatment of the Coulomb interaction within the usual eikonal description of breakup reactions. It enables a computation of breakup cross sections at intermediate beam energies on both light and heavy targets that attains excellent agreement with fully dynamical reaction models while also retaining the simplicity and numerical efficiency of the usual eikonal approximation [15]. Within this implementation of the CCE, the ¹⁹C bound state, and the ¹⁸C-neutron continuum, are described within Halo EFT, viz. using a set of ¹⁸C-neutron potentials of Gaussian shape. In a leading-order calculation the depth of the Gaussian is adjusted to reproduce a particular S_n . In a next-to-leading-order calculation, an additional term is added to the potential, and its parameter is adjusted to produce a specific ANC. Performing the calculation for a range of Gaussian widths checks whether the breakup cross section is insensitive to details of the potential. This imitates the strategy successfully employed for ¹¹Be and ¹⁵C reactions on various targets in Refs. [17–20]. Coupling a reliable model of the reaction to a Halo-EFT description of the nucleus provides a detailed account of the reaction mechanism, while enabling us to study very systematically the influence that the halo nucleus' structure has on the reaction cross sections.

The calculations described in this paper were initially performed as part of a week-long set of exercises at the TALENT school "Effective Field Theories in Light Nuclei: from Structure to Reactions" that took place at the Mainz Institute for Theoretical Physics in July–August 2022 [21]. Students at the school (the majority of the authors in this paper) tuned the Gaussian potentials to reproduce specific scattering and bound-state parameters for the ¹⁹C system. They then ran CCE calculations, predicted the Coulomb dissociation cross sections, and compared the result with data. The following sections describe their work and its outcomes, as follows. In Sect. 2.2 we provide a brief summary of the reaction model and its implementation within the CCE. Section 3 lays out the leading-order (LO) calculation, presenting results for the ¹⁹C system for Gaussians of widths ranging from 0.5 to 2.5 fm.



Eur. Phys. J. A (2023) 59:273 Page 3 of 11 273

These potentials are then used, together with the CCE, to predict the Coulomb breakup cross section. We find that the cross section scales with the square of the ¹⁹C ANC, demonstrating that the reaction is almost exclusively peripheral. In Sect. 4 we explore the sensitivity of the results to the optical potentials chosen for the ¹⁸C-²⁰⁸Pb and neutron-²⁰⁸Pb systems. In Sect. 5 we confirm that the cross section is insensitive to the interior of the ¹⁸C-neutron wave function by performing a NLO calculation and finding (almost) the same result irrespective of the width of the Gaussian employed. In Sect. 6 we return to the LO potentials and vary the binding energy, in order to check the confidence interval given by Acharya and Phillips in Ref. [13]. Finally, in Sect. 7 we offer some conclusions and point out some interesting aspects of the EFT description of these Coulomb-dissociation data that. we believe, can motivate further theoretical and experimental studies of ¹⁹C.

2 Reaction model

2.1 Three-body model of Coulomb breakup

To describe the breakup of 19 C on 208 Pb, we consider the usual three-body model of the reaction [16]. The projectile P is seen as a two-body structure: a halo neutron (n of mass m_n and charge nil) loosely-bound to a 18 C core assumed to be in its 0^+ ground state (c of mass m_c and charge Z_ce). This two-body structure is described by the effective Hamiltonian

$$H_0 = -\frac{\hbar^2}{2\mu} \Delta_r + V_{cn}(r),\tag{1}$$

where r is the c-n relative coordinate, $\mu = m_c m_n/(m_c + m_n)$ is the c-n reduced mass, and V_{cn} is an effective potential that describes the c-n interaction. As discussed in Sects. 3.1 and 5, we consider Halo-EFT interactions up to NLO [11,22].

The eigenstates ϕ of H_0 describe the different states of the projectile. The negative-energy eigenstates correspond to the c-n bound states. They are discrete and, in addition to quantum numbers of the c-n orbital angular momentum l, the total angular momentum j, and its projection m, they are identified by the number of nodes in their radial wave function n_r . Asymptotically, the radial part of these bound-state wave functions behaves as

$$u_{n_r l j}(r) \xrightarrow[r \to \infty]{} C_{n_r l j} \kappa_{n_r l j} r k_l \left(\kappa_{n_r l j} r\right),$$
 (2)

where k_l is a modified spherical Bessel function of the second kind, $\kappa_{n_r l j}$ is related to the eigenenergy of the state $E_{n_r l j} = -\hbar^2 \kappa_{n_r l j}^2 / 2\mu$, and $C_{n_r l j}$ is the asymptotic normalisation coefficient (ANC) associated with that bound state. The positive-energy eigenstates describe the c-n continuum part of the projectile spectrum, viz. the broken up projectile.

As such they are identified by their c-n relative energy E, in addition to the quantum number defining the partial wave l, j, and m.

The lead target T is assumed to be a structureless cluster of mass m_T and charge $Z_T e$. Its interaction with the projectile components c and n is described by the optical potentials V_{cT} and V_{nT} , respectively. These potentials are found in the literature as explained in Sect. 4.

Within this three-body model of the collision, studying the P-T collision reduces to solving the following Schrödinger equation

$$H \Psi(\mathbf{r}, \mathbf{R}) = E_T \Psi(\mathbf{r}, \mathbf{R}), \tag{3}$$

with the three-body Hamiltonian

$$H = -\frac{\hbar^2}{2\mu_{PT}} \Delta_R + H_0 + V_{cT} (R_{cT}) + V_{nT} (R_{nT}), \qquad (4)$$

where R is the coordinate of the projectile center of mass relative to the target, $\mu_{PT} = m_P m_T/(m_P + m_T)$ is the P-T reduced mass—with $m_P = m_c + m_n$ —and R_{cT} , resp. R_{nT} , are the c-T, resp. n-T, relative coordinates. The total energy E_T in Eq. (3) is related to the initial P-T kinetic energy and the eigenenergy of the projectile in its initial ground state $\phi_{n_T olo j_0 m_0}$ through

$$E_T = \frac{\hbar^2}{2\mu_{PT}} K_0^2 + E_{n_{r0}l_0j_0},\tag{5}$$

where K_0 is the wave vector of the incoming P–T relative motion; that direction defines the Z axis of the system of coordinates.

The Schrödinger equation (3) has to be solved with the incoming condition that the projectile, in its ground state, is impinging on the target. Accordingly, the three-body wave function behaves as

$$\Psi^{(m_0)}(\mathbf{r}, \mathbf{R}) \underset{Z \to -\infty}{\longrightarrow} e^{iK_0 Z} \phi_{n_{r_0} l_0 j_0 m_0}(\mathbf{r}). \tag{6}$$

Various numerical techniques, based on different approximations, have been developed to solve this equation, see Ref. [16] for a recent review. For this study, we have considered the CCE [14–16], which is very efficient at the intermediate beam energy considered here.

2.2 Coulomb-corrected Eikonal approximation

At sufficiently high energy, the eikonal approximation is quite reliable to describe the P–T collision [16,23]. Within that approximation, the three-body wave function after the collision reads



273 Page 4 of 11 Eur. Phys. J. A (2023) 59:273

$$\Psi^{(m_0)}(\mathbf{r}, \mathbf{R}) \xrightarrow{Z \to \infty} e^{iK_0 Z} e^{i\chi(\mathbf{r}, \mathbf{R})} \phi_{n_{r0} l_0 j_0 m_0}(\mathbf{r}), \tag{7}$$

where the eikonal phase is given by

$$\chi(\mathbf{r}, \mathbf{R}) = -\frac{1}{\hbar v} \int_{-\infty}^{\infty} \left[V_{cT}(R_{cT}) + V_{nT}(R_{nT}) \right] dZ, \tag{8}$$

with $v = \hbar K_0/\mu_{PT}$ the P-T initial velocity.

Being based on an adiabatic description of the reaction, the usual eikonal approximation is valid only for reactions that take place over a short time, viz. that are dominated by the short-ranged nuclear interaction. When the Coulomb interaction is non-negligible, such as for the lead target considered in this study, the breakup cross section inferred from the expression (7) diverges [14,15]. Margueron et al. have developed a correction, that efficiently solves that divergence [14]. The main idea is to use the first order of the perturbation theory, which accounts for the projectile dynamics, to correct for the erroneous treatment of the Coulomb interaction at the eikonal approximation. In the CCE, the Coulomb contribution to the eikonal phase is replaced, at first order, by its corresponding perturbative estimate [15]:


$$e^{i\chi(\mathbf{r},\mathbf{R})} \xrightarrow{\text{CCE}} e^{i\chi_{\text{N}}(\mathbf{r},\mathbf{R})} \left[e^{i\chi_{\text{C}}(\mathbf{r},\mathbf{R})} - i\chi_{\text{C}}(\mathbf{r},\mathbf{R}) + i\chi_{\text{FO}}(\mathbf{r},\mathbf{R}) \right],$$
(9)

where χ_N and χ_C are, respectively, the nuclear and Coulomb contributions to the eikonal phase χ Eq. (8), and where the first-order phase reads

$$\chi_{\text{FO}}(\mathbf{r}, \mathbf{R}) = -\eta \int_{-\infty}^{\infty} e^{i\omega Z/v} \left(\frac{1}{R_{cT}} - \frac{1}{R} \right) dZ, \tag{10}$$

with $\eta = Z_c Z_T e^2/(4\pi\epsilon_0\hbar v)$ the P-T Sommerfeld parameter and $\hbar\omega = E - E_{n_r o l_0 j_0}$ the energy difference between the final continuum state and the initial bound state of the projectile.

By accounting for the projectile dynamics in the first-order treatment of the Coulomb interaction, this correction solves the aforementioned divergence issue. Moreover, the expression (9) enables us to account also for the nuclear part of the P-T interaction at all orders, its interference with the Coulomb force, and, although only in an approximate way, for higher-order Coulomb effects. This CCE leads to breakup cross sections in excellent agreement with fully dynamical models [15]. It is thus well suited to describe breakup reactions at intermediate energies on both light and heavy targets, while exhibiting the simplicity and numerical efficiency of a usual eikonal code. In this study we consider the CCE to compute the breakup cross section of 19 C impinging on 208 Pb at 67A MeV and compare these theoretical results with the data of Ref. [8].



σ (fm)	C ₀ (MeV fm ³)	$\frac{C_{0s1/2}}{(\text{fm}^{-1/2})}$
0.5	-262.25	0.620
1	-590.93	0.673
1.5	-992.67	0.731
2	-1474.16	0.793
2.5	-2042.53	0.861

3 Leading-order calculations

3.1 Leading-order description of ¹⁹C

The one-neutron halo nucleus ¹⁹C has a $\frac{1}{2}^+$ ground state that lies slightly more than half an MeV below the one-neutron separation threshold ($S_n = 0.58 \pm 0.09$ MeV [24]). Various experiments have confirmed the one-neutron halo structure of that state [4–10]. Therefore it is usually described as a ¹⁸C in its 0⁺ ground state to which a valence neutron is loosely bound in the $s_{1/2}$ partial wave. As mentioned earlier, we consider in the present study a Halo-EFT description of ¹⁹C, assuming the halo neutron sits in a $0s_{1/2}$ bound state, i.e., with $n_r = 0$ nodes in the radial wave function.

At leading order the ¹⁸C-n interaction is described by a Gaussian potential:

$$V_{\text{LO}}(r;\sigma) = C_0(\sigma) \frac{1}{(2\pi\sigma^2)^{3/2}} \exp\left(-\frac{r^2}{2\sigma^2}\right),$$
 (11)

where the standard deviation of the Gaussian, σ , acts as a regulator. In the limit $\sigma \to 0$ this becomes a three-dimensional δ -function. We consider $\sigma = 0.5, 1, 1.5, 2, 2.5$ fm. For each σ , the potential strength C_0 is adjusted to produce a $0s_{1/2}$ $^{19}{\rm C}$ state that is bound by 0.58 MeV with respect to the $^{18}{\rm C}$ -neutron threshold. The corresponding values of the C_0 s and the ANCs $C_{0s_1/2}$ predicted for $^{19}{\rm C}$ are given in Table 1.

Figure 1 shows the reduced radial wave functions obtained within this LO Halo-EFT model of $^{19}\mathrm{C}$ (a) normalised to unity and (b) divided by their ANC. Panel (b) shows that the wave functions have the same asymptotic behaviour (thin black dashed line), up to a multiplicative constant—as should be the case given the way in which they were constructed. It also shows they differ markedly at short range, viz. for $r \lesssim 3$ fm. This provides a straightforward way to test if the reaction is peripheral: if it is, the reaction cross section will scale as the square of the ANC. If the reaction is sensitive to the short-range piece of the $^{18}\mathrm{C}$ -n wave functions then that scaling will break down.



Eur. Phys. J. A (2023) 59:273 Page 5 of 11 273

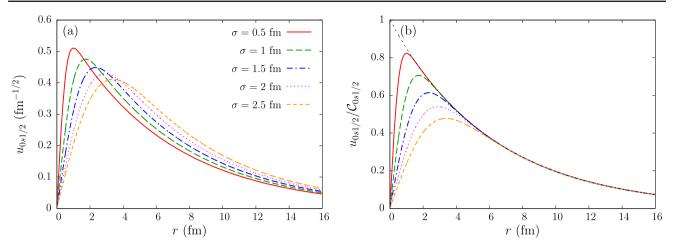


Fig. 1 Reduced radial wave functions of the $0s_{1/2}$ ¹⁸C-n bound state **a** normalised to unity; **b** divided by their ANC $C_{0s_1/2}$ for different values of σ , as indicated in the legend

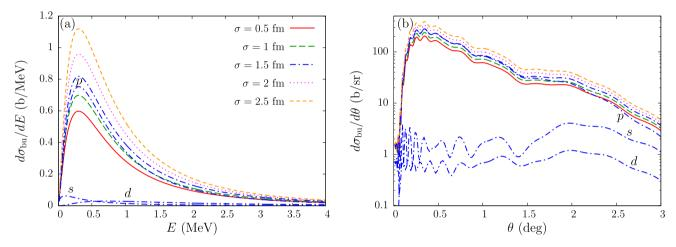


Fig. 2 Breakup cross section of 19 C on 208 Pb at 67A MeV **a** plotted as a function of the 18 C-n relative energy E after dissociation, and **b** plotted as a function of the scattering angle of the 18 C-n centre of mass

for energies $0 \le E \le 0.5$ MeV. In both cases, s, p, and d components are shown separately for the $\sigma = 1.5$ fm case (blue dash-dotted lines)

3.2 Coulomb breakup cross sections at LO

We now execute the CCE code with the LO 18 C-n potentials of Sec. 3.1. As explained in Sect. 2, the interactions between the projectile constituents and the target are simulated by optical potentials selected from the literature. The reasons for this selection, and its effect on our calculations, will be discussed in Sect. 4. Figure 2 gives the direct CCE results – viz. without data – for the five values of the Gaussian range σ considered in Sect. 3.1. The breakup cross section plotted

as a function of the 18 C-n relative energy after dissociation is shown in Fig. 2a, whereas Fig. 2b displays it as a function of the scattering angle of the 18 C-n centre of mass for a continuum energy $0 \le E \le 0.5$ MeV. For $\sigma = 1.5$ fm (blue dash-dotted lines), the contributions to the cross section from s, p, and d waves in the 18 C-n continuum are shown separately. It is immediately clear that the reaction is dominated by an E1 transition from the s ground state to the p continuum, as expected for the part of the cross section mediated by a single E1 photon exchange between the 208 Pb nucleus and the 19 C projectile. For our LO calculation we take the p-wave phase shifts to be 0, because there is no known state with negative parity at low energy. This makes the overall result rather simple, cf. Eq. (15) of Ref. [13].

However, the presence of nuclear interactions between ¹⁸C and ²⁰⁸Pb and between the neutron and ²⁰⁸Pb, as well as the possibility of multiple photon exchanges, produce notice-



¹ An open-access version of the FORTRAN code "Chaconne" has been developed for the TALENT school "Effective Field Theories in Light Nuclei: from Structure to Reactions" [21]. The program, a user's manual, test input file, and the corresponding output, can be downloaded from the school website, see the documents attached to the lecture on nuclear reaction theory in the third week of the school https://indico.mitp.uni-mainz.de/event/279/timetable/#20220808.

273 Page 6 of 11 Eur. Phys. J. A (2023) 59:273

able contributions to the cross section from s and d waves in the 18 C-neutron continuum. Both s- and d-wave contributions become a larger fraction of the breakup cross section as the angle increases, although the d-wave piece stays a factor of a few below the s-wave one throughout the angular range of interest here. The s-wave effect is more important at lower relative energy, with the d-wave one growing as energy increases. This is a significant finding, because the CCE is nearly as simple mathematically as the first-order E1 treatment carried out in Ref. [13], but it allows us to quantify the nuclear contribution to breakup, its interference with the Coulomb force, and other quantal interferences seen in the oscillatory pattern of the angular distribution [15].

While the way that the reaction mechanism populates different partial waves in the continuum is interesting, the key finding from Fig. 2 is that population of anything other than the continuum p wave is small enough that the total cross section scales (nearly) perfectly with $\mathcal{C}^2_{0s1/2}$. This shows that the reaction is purely peripheral, since it demonstrates that the breakup does not probe the short-range physics of the projectile.

Because the cross sections scale with the $\mathcal{C}^2_{0s1/2}$ and because the cross section exhibits little sensitivity to the choice of the nuclear part of the optical potential (see Sect. 4), we can infer an ANC by fitting the calculations to the data. To avoid the regions where the nuclear interaction plays a role and where the d waves, which are not well constrained, might affect the calculation, we focus on the forward-angle region $-\text{viz.}\ \theta < 2^\circ - \text{of}$ the angular distribution, which is restricted to small $^{18}\text{C-n}$ relative energies $-\text{viz.}\ 0 \le E \le 0.5$ MeV. As seen in Fig. 2, that region is dominated by the p-wave contribution.

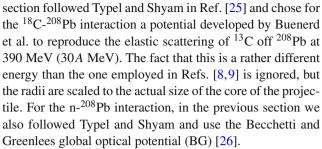
In order to extract a reliable value for $\mathcal{C}_{0s1/2}$ from data it is necessary to account for the experimental resolution. This is done by folding the theoretical cross sections with the resolution provided in the experimental paper [8]. After folding, we scale the calculations to the data. Minimizing the χ^2 with respect to the scaling factor enables us to infer the ANC:

$$C_{0s1/2} = 0.81 \pm 0.02 \text{ fm}^{-1/2}.$$
 (12)

This value, and its uncertainty, are independent of the value of σ chosen for the ¹⁸C-n potential (11), confirming the independence of the calculations to the short-range physics, and hence the accuracy of the method.

4 (In)Sensitivity of the calculations to the nuclear optical potentials

To test the sensitivity of the calculations to the choice of optical potentials, they have been repeated with different interactions found in the literature. The results of the previous



For a second $^{18}\text{C}^{-208}\text{Pb}$ optical potential, we use the one considered by Typel and Shyam in Ref. [25] to simulate the interaction between ^{10}Be and ^{208}Pb at 70A MeV. That potential is based on an $\alpha^{-208}\text{Pb}$ potential developed by Bonin et al. to reproduce that elastic scattering at 288 MeV (72A MeV), from which we rescale the radii to account for the size of the nucleus. As a second n- ^{208}Pb potential choice, we opt for the Koning–Delaroche global optical potential (KD) [27].

The results of these different calculations obtained with the LO 18 C-n potential with $\sigma=1.5$ fm are shown in Fig. 3. It is clear that these choices have very limited influence on this Coulomb-dominated reaction. We note that if we strictly follow Typel and Shyam's procedure from Ref. [25] and do not adjust the radius of the projectile carbon nucleus then we obtain a higher cross section than is seen here. The size of the core is an important parameter in these calculations, even if the results are not sensitive to the functional form of the potential's radial dependence.

5 NLO calculations

At NLO the ¹⁸C-neutron potential takes the form:

$$V_{\text{NLO}}(r;\sigma) = \frac{1}{\left(2\pi\sigma^2\right)^{3/2}}$$

$$\left[\tilde{C}_0(\sigma) \exp\left(-\frac{r^2}{2\sigma^2}\right) + C_2(\sigma)r^2 \exp\left(-\frac{r^2}{2\sigma^2}\right)\right], (13)$$

where the parameter \tilde{C}_0 is not necessarily—indeed not usually—the same as the parameter C_0 . This time we consider potentials with different σ s and, in each case adjust them to produce $S_n=0.58$ MeV and $C_{0s1/2}=0.81$ fm $^{-1/2}$. We achieve this for $\sigma=1.0,1.5,$ and 2.5 fm. The resulting cross sections predicted by the CCE are now completely independent of σ , see Fig. 4, where the theoretical cross sections have been folded with the experimental resolution [8]. Moreover, despite the fact that we fit the ANC only to the forward-angle region of the angular distribution limited to $E \leq 0.5$ MeV, we find that all calculations match the experimental energy distribution over nearly the entire experimental energy range, viz. out to E = 4 MeV. The excellent agreement with experiment, and the insensitivity of the NLO results to the regulator σ , confirm the value of the ANC we inferred from the data



Eur. Phys. J. A (2023) 59:273 Page 7 of 11 273

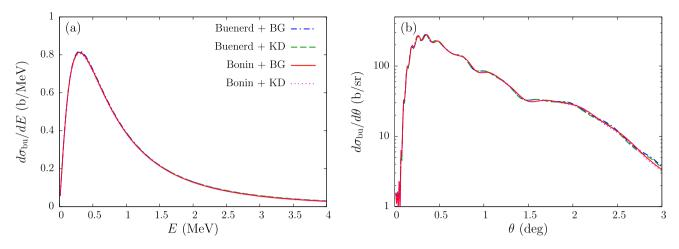


Fig. 3 Influence of the optical potential choice on the breakup cross section of ¹⁹C on ²⁰⁸Pb at 67A MeV; **a** energy distribution; **b** angular distribution

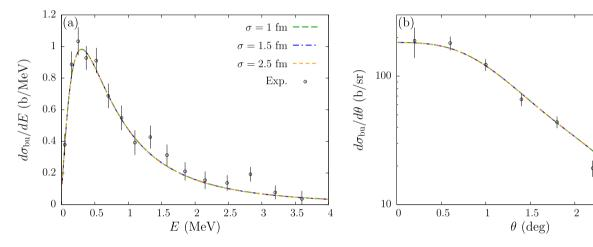


Fig. 4 NLO calculations of the breakup of 19 C on 208 Pb at 67A MeV compared to the data of Ref. [8]. NLO Halo-EFT 18 C-n potentials are fitted to reproduce the binding energy and the ANC inferred from the comparison of the LO calculations to the data (angular distribution restricted

to forward angles); \mathbf{a} energy distribution and \mathbf{b} angular distribution. In both cases the calculations have been folded by the experimental resolution [8]

using our LO calculations. This also shows that it is not necessary to go beyond NLO to explain the main features of the data.

Note that no NLO potential could be found for $\sigma=0.5$ fm, i.e, we could not find parameters to fit simultaneously the binding energy and the ANC inferred from the data. This is a realisation of the Wigner bound [28–30] for this system: for any $\mathcal{C}_{0s1/2}^2$ larger than $2(2\mu S_n/\hbar^2)^{1/2}$, the integral of the asymptotic wave function from zero to infinity is larger than one. It follows that for small enough σ it is simply impossible to produce a normalisable wave function with this ANC².

Significant discrepancies between theory and experiment appear at about $E \approx 1.3$ MeV and 2.8 MeV in the energy distribution. At those energies the data seem to be notably larger than our calculations. The large error bars on the experimental data leave open the possibility that these are statistical fluctuations and not due to an effect of final-state

interactions.² However these deviations could hint at the presence of resonances in the ¹⁹C system at these energies. Refs. [7,10] suggest the existence of a $\frac{5}{2}$ resonance at either E=1.42(10) MeV [7] or E=1.46(10) MeV [10]. This state might have a dominant single-particle structure with a ¹⁸C core in its 0⁺ ground state and a neutron in a $d_{5/2}$ resonance and could significantly affect the breakup cross section [31–33]. Within the usual Halo-EFT power counting, it would therefore enter beyond NLO. Following what has been done in Refs. [17,33] an extension of this work could study this possibility.

At large angles in the angular distribution, we also observe that the calculations slightly overestimate the data. This is a region where the nuclear interaction plays a more significant

 $^{^2}$ Final-state interactions in the s wave are actually accounted for in our CCE calculation, but are a small effect.



2.5

3

273 Page 8 of 11 Eur. Phys. J. A (2023) 59:273

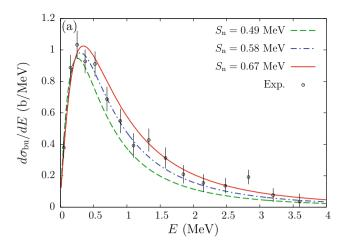


Fig. 5 Sensitivity of breakup calculation to the ¹⁸C-n binding energy for ¹⁹C impinging on ²⁰⁸Pb at 67*A* MeV. LO Halo-EFT ¹⁸C-n potentials are fitted to reproduce three binding energies at the centre (0.58 MeV, blue dash-dotted line), lower bound (0.49 MeV, green dashed line) and

role, see Fig. 3b, and hence is subject to caution because this difference might be related to the choice of optical potentials. It could also come from the 18 C-n final-state interaction in the d wave, which is not constrained at NLO; see Fig. 2b.

The good agreement with experiment suggests that, in absence of more precise measurements, a Halo-EFT description at NLO is both necessary and sufficient to describe most of the breakup data.

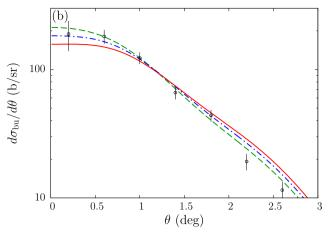
6 Sensitivity to the binding energy

The binding energy quoted in the most recent atomic mass database [24] exhibits a rather large uncertainty: $S_n = 0.58 \pm 0.09$ MeV. To gauge the influence of this observable on the calculations, we repeat breakup calculations using LO Halo-EFT ¹⁸C-n potentials fitted to the lower ($S_n = 0.49$ MeV) and upper ($S_n = 0.67$ MeV) end of this 68% confidence interval. We consider $\sigma = 1.5$ fm for this test.

Figure 5 displays the results folded with the experimental resolution and fitted to the data by rescaling the CCE calculation. The ANCs hence obtained differ significantly from the one quoted above: $C_{0s1/2}(S_n = 0.49 \,\text{MeV}) = 0.62 \pm 0.02 \,\text{fm}^{-1/2}$ and $C_{0s1/2}(S_n = 0.67 \,\text{MeV}) = 1.02 \pm 0.03 \,\text{fm}^{-1/2}$. This shows that the ANC and binding energy are strongly correlated, as one would expect from the LO Halo EFT relation [11,34]

$$C_{0s1/2}^2(S_n) = 2\sqrt{\frac{2\mu S_n}{\hbar^2}} \left[1 + \mathcal{O}\left(\sqrt{\frac{2\mu S_n}{\hbar^2}}\sigma\right) \right]$$
(14)

We note that, while the strict scaling fo the ANC-squared at LO is with $\sqrt{S_n}$, the higher-order terms indicated in Eq. (14) are ultimately quite important in the case of ¹⁹C.



higher bound (0.67 MeV, red solid line) of the experimental uncertainty range [24]. The calculations have been scaled to the data as explained in Sec. 5; **a** energy distribution; **b** angular distribution. In both cases the calculations have been folded with the experimental resolution [8]

The ANC-squareds inferred for different binding energies scale markedly more strongly with S_n than $\sqrt{S_n}$.

Although the prediction with the lowest binding energy seems to better reproduce the angular distribution throughout the entire experimental angular range (see the green dashed line in Fig. 5b), the corresponding energy distribution does not fit the data at E>0.5 MeV (see Fig. 5a). Using a higher binding energy leads to less good agreement with the data in both observables (red solid lines in Fig. 5). This suggests that the actual binding energy is probably close to the central value we have considered up to Sec. 5, viz. $S_n=0.58$ MeV.

It also indicates that, with more thorough uncertainty quantification, including an estimate of the impact of higher-order effects in the EFT [35–37], and the uncertainty due to the choice of optical potential, analysis of these data could yield a new, more precise, value, for the ¹⁹C one-neutron separation energy.

7 Conclusion and needed future work

Many experiments have shown that 19 C exhibits a clear one-neutron halo structure in its $\frac{1}{2}^+$ ground state [4–10]. However, in contrast to the well-studied cases of 11 Be and 15 C, there is still much to learn about this nucleus, including its one-neutron separation energy S_n . In this paper, we present a new analysis of the Coulomb breakup of 19 C on 208 Pb at 67A MeV, which has been measured at RIKEN [8]. To this aim, we have used a Halo-EFT description of the projectile within the Coulomb Corrected Eikonal approximation (CCE), which has shown to provide reliable cross sections for this kind of reaction [15], while exhibiting a small numerical cost.

As expected these cross sections are strongly dominated by an E1 transition from the $0s_{1/2}$ ground state of the nucleus



Eur. Phys. J. A (2023) 59:273 Page 9 of 11 273

towards its ¹⁸C-n continuum. Being Coulomb dominated, they exhibit a minor dependence to the optical potentials used to simulate the nuclear interaction between the projectile constituents (¹⁸C and n) and the ²⁰⁸Pb target.

Using a LO description of ¹⁹C, we have found out that the calculated cross sections are nearly proportional to the square of the ANC of the radial 18 C-n wave function $C_{0s1/2}$. This clearly shows that the reaction is purely peripheral in the sense that it probes only the tail of the ground state wave function. It also indicates that an ANC for the actual nucleus can be inferred from the data. To reduce the uncertainty related to the choice of the optical potentials as well as to avoid the influence of the d-wave continuum, we select forwardangle data at low ¹⁸C-n energy to scale our calculations to the experiment. The value of the ANC hence obtained, $C_{0s1/2} = 0.81 \pm 0.02 \text{ fm}^{-1/2}$, is independent of the Halo-EFT regulator σ . NLO descriptions of 19 C fitted to reproduce both S_n and that value of $C_{0s1/2}$ provide an excellent agreement with the data on nearly their entire energy and angular ranges, independently of the value of σ .

Additional tests have shown a strong dependence of the calculations to the binding energy of the nucleus, which, unfortunately, is not well known experimentally. However, our tests show that a systematic analysis of Coulomb-breakup data, e.g., through Bayesian methods [35–37], could provide a significant constraint on that structure observable. Thanks to its small computational cost and accurate description of the reaction process, the CCE would be the ideal reaction-dynamics treatment for such a future statistical analysis.

This theoretical study extends a series of analyses of reactions involving one-neutron halo nuclei, in which a Halo-EFT description of the exotic nucleus is coupled to realistic models of reactions [17–20]. Our work confirms the validity of this approach for the Coulomb breakup of ¹⁹C, and shows that crucial nuclear-structure information can be inferred from such a study. Unfortunately, the experimental uncertainty of the RIKEN data considered in this work [8] is too large to draw reliable conclusions on these structure observables. Accordingly, we advocate for new experiments with smaller uncertainties to pin down these values. Similar breakup data would help us constrain both the binding energy of ¹⁹C and its ANC. Breakup data on a light target, viz. ¹²C or ⁹Be, could help investigate the possible presence of single-neutron resonances in the continuum. Transfer measurements, such as ¹⁸C(d,p) in inverse kinematics could help constrain the ANC of the ground state, especially if they are measured at low beam energy and forward angles [18]. Knockout measurements with improved uncertainty compared to existing data [4–6] would also improve our understanding of this exotic nucleus [20].

Acknowledgements This project has initiated as an exercise during the TALENT (Training in Advanced Low Energy Nuclear Theory) sum-

mer school on "Effective Field Theory in Light Nuclei: from Structure to Reactions", which took place at the Johannes Gutenberg Universität Mainz (JGU, Germany) from 25 July to 12 August 2022 [21]. The interesting results obtained by the students led PC to complete their initial calculations and DP and PC to compile the results in this manuscript. The school has been funded by the Mainz Institute for Theoretical Physics (MITP) and the International Office of the JGU, which we thank for their support during the school. We also thank the teaching assistants Thomas Richardson and Martin Schäfer for their help during the exercise sessions. In addition, this project has received funding from the Deutsche Forschungsgemeinschaft within the Collaborative Research Center SFB 1245 (Projektnummer 279384907) and the PRISMA (Precision Physics, Fundamental Interactions and Structure of Matter) Cluster of Excellence. It has also received support from the US Department of Energy (contract DE-FG02-93ER40756). J. H. was supported by the US Department of Energy grant number DE-FG02-95ER40934. N. Y. was supported in part by the National Science Foundation under Grant No. PHY-2044632. P. C. acknowledges the support of the State of Rhineland-Palatinate.

Funding Open Access funding enabled and organized by Projekt DEAL.

Data Availability Statement This manuscript has associated data in a data repository. [Authors' comment: An open-access version of the fortran code "Chaconne" has been developed for the TALENT school "Effective Field Theories in Light Nuclei: from Structure to Reactions" [21]. The program, a user's manual, test input file, and the corresponding output, can be downloaded from the school website, see the documents attached to the lecture on nuclear reaction theory in the third week of the school https://indico.mitp.uni-mainz.de/event/279/timetable/# 20220808.]

Open Access This article is licensed under a Creative Commons Attribution 4.0 International License, which permits use, sharing, adaptation, distribution and reproduction in any medium or format, as long as you give appropriate credit to the original author(s) and the source, provide a link to the Creative Commons licence, and indicate if changes were made. The images or other third party material in this article are included in the article's Creative Commons licence, unless indicated otherwise in a credit line to the material. If material is not included in the article's Creative Commons licence and your intended use is not permitted by statutory regulation or exceeds the permitted use, you will need to obtain permission directly from the copyright holder. To view a copy of this licence, visit http://creativecommons.org/licenses/by/4.0/.

References

- I. Tanihata, H. Hamagaki, O. Hashimoto, S. Nagamiya, Y. Shida, N. Yoshikawa, O. Yamakawa, K. Sugimoto, T. Kobayashi, D.E. Greiner, N. Takahashi, Y. Nojiri, Measurements of interaction cross sections and radii of he isotopes. Phys. Lett. B 160, 380–384 (1985). https://doi.org/10.1016/0370-2693(85)90005-X
- I. Tanihata, H. Hamagaki, O. Hashimoto, Y. Shida, N. Yoshikawa, K. Sugimoto, O. Yamakawa, T. Kobayashi, N. Takahashi, Measurements of interaction cross sections and nuclear radii in the light p-shell region. Phys. Rev. Lett. 55, 2676–2679 (1985). https://doi. org/10.1103/PhysRevLett.55.2676
- I. Tanihata, Neutron halo nuclei. J. Phys. G 22, 157 (1996). https://doi.org/10.1088/0954-3899/22/2/004
- D. Bazin, B.A. Brown, J. Brown, M. Fauerbach, M. Hellström, S.E. Hirzebruch, J.H. Kelley, R.A. Kryger, D.J. Morrissey, R. Pfaff, C.F. Powell, B.M. Sherrill, M. Thoennessen, One-neutron halo of ¹⁹C.



273 Page 10 of 11 Eur. Phys. J. A (2023) 59:273

- Phys. Rev. Lett. **74**, 3569–3572 (1995). https://doi.org/10.1103/ PhysRevLett.74.3569
- F.M. Marqués, E. Liegard, N.A. Orr, J.C. Angélique, L. Axelsson, G. Bizard, W.N. Catford, N.M. Clarke, G. Costa, M. Freer, S. Grévy, D. Guillemaud-Mueller, G.J. Gyapong, F. Hanappe, P.G. Hansen, B. Heusch, B. Jonson, C. Le Brun, F.R. Lecolley, F. Lefebvres, M. Lewitowicz, G. Martínez, A.C. Mueller, T. Nilsson, A. Ninane, G. Nyman, B. Petersen, F. Pougheon, K. Riisager, M.G. Saint-Laurent, Y. Schutz, M. Smedberg, O. Sorlin, L. Stuttgé, D.D. Warner, Neutrons from the breakup of ¹⁹C. Phys. Lett. B 381, 407–412 (1996). https://doi.org/10.1016/0370-2693(96)00617-X
- D. Bazin, W. Benenson, B.A. Brown, J. Brown, B. Davids, M. Fauerbach, P.G. Hansen, P. Mantica, D.J. Morrissey, C.F. Powell, B.M. Sherrill, M. Steiner, Probing the halo structure of ^{19,17,15} C and ¹⁴B. Phys. Rev. C 57, 2156–2164 (1998). https://doi.org/10.1103/PhysRevC.57.2156
- J.W. Hwang, S. Kim, Y. Satou, N.A. Orr, Y. Kondo, T. Nakamura, J. Gibelin, N.L. Achouri, T. Aumann, H. Baba, F. Delaunay, P. Doornenbal, N. Fukuda, N. Inabe, T. Isobe, D. Kameda, D. Kanno, N. Kobayashi, T. Kobayashi, T. Kubo, S. Leblond, J. Lee, F.M. Marqués, R. Minakata, T. Motobayashi, D. Murai, T. Murakami, K. Muto, T. Nakashima, N. Nakatsuka, A. Navin, S. Nishi, S. Ogoshi, H. Otsu, H. Sato, Y. Shimizu, H. Suzuki, K. Takahashi, H. Takeda, S. Takeuchi, R. Tanaka, Y. Togano, A.G. Tuff, M. Vandebrouck, K. Yoneda, Single-neutron knockout from ²⁰C and the structure of ¹⁹C. Phys. Lett. B 769, 503–508 (2017). https://doi.org/10.1016/j. physletb.2017.04.019
- T. Nakamura, N. Fukuda, T. Kobayashi, N. Aoi, H. Iwasaki, T. Kubo, A. Mengoni, M. Notani, H. Otsu, H. Sakurai, S. Shimoura, T. Teranishi, Y.X. Watanabe, K. Yoneda, M. Ishihara, Coulomb dissociation of ¹⁹C and its Halo structure. Phys. Rev. Lett. 83, 1112–1115 (1999). https://doi.org/10.1103/PhysRevLett.83.1112
- T. Nakamura, N. Fukuda, N. Aoi, H. Iwasaki, T. Kobayashi, T. Kubo, A. Mengoni, M. Notani, H. Otsu, H. Sakurai, S. Shimoura, T. Teranishi, Y.X. Watanabe, K. Yoneda, M. Ishihara, Coulomb dissociation of halo nuclei. Nucl. Phys. A 722, C301–C307 (2003). https://doi.org/10.1016/S0375-9474(03)01381-2
- Y. Satou, T. Nakamura, N. Fukuda, T. Sugimoto, Y. Kondo, N. Matsui, Y. Hashimoto, T. Nakabayashi, T. Okumura, M. Shinohara, T. Motobayashi, Y. Yanagisawa, N. Aoi, S. Takeuchi, T. Gomi, Y. Togano, S. Kawai, H. Sakurai, H.J. Ong, T.K. Onishi, S. Shimoura, M. Tamaki, T. Kobayashi, H. Otsu, Y. Matsuda, N. Endo, M. Kitayama, M. Ishihara, Unbound excited states in 19,17 C. Phys. Lett. B 660, 320–325 (2008). https://doi.org/10.1016/j.physletb. 2008.01.022
- H.-W. Hammer, C. Ji, D.R. Phillips, Effective field theory description of halo nuclei. J. Phys. G 44, 103002 (2017). https://doi.org/10.1088/1361-6471/aa83db
- H.-W. Hammer, D.R. Phillips, Electric properties of the Beryllium-11 system in Halo EFT. Nucl. Phys. A 865, 17–42 (2011). https://doi.org/10.1016/j.nuclphysa.2011.06.028. arXiv:1103.1087 [nucl-th]
- B. Acharya, D.R. Phillips, Carbon-19 in Halo EFT: Effective-range parameters from Coulomb-dissociation experiments. Nucl. Phys. A 913, 103–115 (2013). https://doi.org/10.1016/j.nuclphysa.2013. 05.021
- J. Margueron, A. Bonaccorso, D.M. Brink, A non-perturbative approach to halo breakup. Nucl. Phys. A 720, 337–353 (2003). https://doi.org/10.1016/S0375-9474(03)01092-3
- P. Capel, D. Baye, Y. Suzuki, Coulomb-corrected Eikonal description of the breakup of halo nuclei. Phys. Rev. C 78, 054602 (2008). https://doi.org/10.1103/PhysRevC.78.054602
- D. Baye, P. Capel, Breakup reaction models for two- and threecluster projectiles, in *Lecture Notes in Physics*, vol. 848, ed. by C. Beck, p. 121. https://doi.org/10.1007/978-3-642-24707-1_3

- P. Capel, D.R. Phillips, H.-W. Hammer, Dissecting reaction calculations using halo effective field theory and ab initio input. Phys. Rev. C 98, 034610 (2018). https://doi.org/10.1103/PhysRevC.98. 034610. arXiv:1806.02712 [nucl-th]
- J. Yang, P. Capel, Systematic analysis of the peripherality of the ¹⁰Be(d, p)¹¹Be transfer reaction and extraction of the asymptotic normalization coefficient of ¹¹Be bound states. Phys. Rev. C 98, 054602 (2018). https://doi.org/10.1103/PhysRevC.98.054602. arXiv:1805.12074 [nucl-th]
- L. Moschini, J. Yang, P. Capel, ¹⁵C: From halo effective field theory structure to the study of transfer, breakup, and radiative-capture reactions. Phys. Rev. C 100, 044615 (2019). https://doi.org/10. 1103/PhysRevC.100.044615
- C. Hebborn, P. Capel, Halo effective field theory analysis of one-neutron knockout reactions of ¹¹Be and ¹⁵C. Phys. Rev. C 104, 024616 (2021). https://doi.org/10.1103/PhysRevC.104. 024616. arXiv:2105.04490 [nucl-th]
- TALENT summer school on "Effective Field Theory in Light Nuclei: from Structure to Reactions". https://indico.mitp. uni-mainz.de/event/279/ (2022)
- C.A. Bertulani, H.W. Hammer, U. Van Kolck, Effective field theory for halo nuclei. Nucl. Phys. A 712, 37–58 (2002). https://doi.org/10.1016/S0375-9474(02)01270-8. arXiv:nucl-th/0205063 [nucl-th]
- R.J. Glauber, High energy collision theory, in *Lectures in Theoreti*cal *Physics*, vol. 1, ed. by W.E. Brittin, L.G. Dunham (Interscience, New York, 1959), p.315
- W.J. Huang, M. Wang, F.G. Kondev, G. Audi, S. Naimi, The AME 2020 atomic mass evaluation (I). Evaluation of input data, and adjustment procedures. Chin. Phys. C 45, 030002 (2021). https:// doi.org/10.1088/1674-1137/abddb0
- S. Typel, R. Shyam, Dynamical description of the breakup of oneneutron halo nuclei ¹¹Be and ¹⁹C. Phys. Rev. C 64, 024605 (2001). https://doi.org/10.1103/PhysRevC.64.024605
- F.D. Becchetti, G.W. Greenlees, Nucleon-nucleus optical-model parameters, A>40, E<50 MeV. Phys. Rev. 182, 1190–1209 (1969). https://doi.org/10.1103/PhysRev.182.1190
- A.J. Koning, J.P. Delaroche, Local and global nucleon optical models from 1 keV to 200 MeV. Nucl. Phys. A 713, 231–310 (2003). https://doi.org/10.1016/S0375-9474(02)01321-0
- E.P. Wigner, Lower limit for the energy derivative of the scattering phase shift. Phys. Rev. 98, 145–147 (1955). https://doi.org/10.1103/PhysRev.98.145
- D.R. Phillips, T.D. dCohen, How short is too short? Constraining contact interactions in nucleon-nucleon scattering.
 Phys. Lett. B 390, 7–12 (1997). https://doi.org/10.1016/S0370-2693(96)01411-6. arXiv:nucl-th/9607048 [nucl-th]
- H.-W. Hammer, D. Lee, Causality and the effective range expansion. Ann. Phys. 325, 2212–2233 (2010). https://doi.org/10.1016/j.aop.2010.06.006
- N. Fukuda, T. Nakamura, N. Aoi, N. Imai, M. Ishihara, T. Kobayashi, H. Iwasaki, T. Kubo, A. Mengoni, M. Notani, H. Otsu, H. Sakurai, S. Shimoura, T. Teranishi, Y.X. Watanabe, K. Yoneda, Coulomb and nuclear breakup of a halo nucleus ¹¹Be. Phys. Rev. C 70, 054606 (2004). https://doi.org/10.1103/PhysRevC.70.054606
- P. Capel, G. Goldstein, D. Baye, Time-dependent analysis of the breakup of ¹¹Be on ¹²C at 67 MeV/nucleon. Phys. Rev. C 70, 064605 (2004). https://doi.org/10.1103/PhysRevC.70.064605
- P. Capel, D.R. Phillips, H.-W. Hammer, Simulating core excitation in breakup reactions of halo nuclei using an effective three-body force. Phys. Lett. B 825, 136847 (2022). https://doi.org/10.1016/j. physletb.2021.136847
- 34. J.-M. Sparenberg, P. Capel, D. Baye, Influence of low-energy scattering on loosely bound states. Phys. Rev. C **81**, 011601(R) (2010). https://doi.org/10.1103/PhysRevC.81.011601



Eur. Phys. J. A (2023) 59:273 Page 11 of 11 273

R.J. Furnstahl, D.R. Phillips, S. Wesolowski, A recipe for EFT uncertainty quantification in nuclear physics. J. Phys. G 42, 034028 (2015). https://doi.org/10.1088/0954-3899/42/3/034028

- R.J. Furnstahl, N. Klco, D.R. Phillips, S. Wesolowski, Quantifying truncation errors in effective field theory. Phys. Rev. C 92, 024005 (2015). https://doi.org/10.1103/PhysRevC.92.024005
- 37. O. Sürer, F.M. Nunes, M. Plumlee, S.M. Wild, Uncertainty quantification in breakup reactions. Phys. Rev. C **106**, 024607 (2022). https://doi.org/10.1103/PhysRevC.106.024607

