ORIGINAL PAPER



Impact of the COVID-19 pandemic on depression, anxiety, loneliness, and satisfaction in the German general population: a longitudinal analysis

Nora Hettich¹ · Theresa M. Entringer² · Hannes Kroeger² · Peter Schmidt¹ · Ana N. Tibubos¹ · Elmar Braehler¹ · Manfred E. Beutel¹

Received: 21 January 2022 / Accepted: 12 May 2022 / Published online: 9 June 2022 © The Author(s) 2022

Abstract

Purpose Cross-sectional studies found high levels of depression and anxiety symptoms, and loneliness during the first wave of the COVID-19 pandemic. Reported increases were lower in longitudinal population-based findings. Studies including positive outcomes are rare. This study analyzed changes in mental health symptoms, loneliness, and satisfaction.

Methods Respondents of the German Socio-Economic Panel (N = 6038) were surveyed pre-pandemic (2017/2019) and during the first (June 2020) and second wave (January and February 2021) of the pandemic. Self-report screeners assessed depression and anxiety symptoms, loneliness, life and health satisfaction. Difference scores were analysed using ANCOVAs focusing on time, gender, age groups.

Results Depression and anxiety symptoms and health satisfaction increased from pre-pandemic to the first wave, but declined in the second pandemic wave. Loneliness increased and life satisfaction decreased during the first and the second wave of the pandemic. Young adults and women reported more distress and loneliness, even after controlling for pre-pandemic scores, education, and income. All effects remained stable when controlling for self-reported previous diagnosis of depression or region of residence.

Conclusion Increases and decreases in mental health symptoms and health satisfaction showed little variation. Of concern are the strong increases of loneliness and decreased life satisfaction being important targets for interventions. Main risk factors are young age and female gender.

Keywords COVID-19 pandemic \cdot General population \cdot Mental health \cdot Depression and anxiety symptoms \cdot Life and health satisfaction \cdot Loneliness

Introduction

Mental health has become a major concern facing the global threat of the COVID-19 pandemic and the drastic changes of the living and working conditions of the general population due to containment measures. Meta-analyses have reported high prevalence rates of depression and anxiety symptoms during the first COVID-19 wave based on numerous crosssectional studies relying on online convenience samples (e.g., anxiety rates between 25% [1] and 38% [2], rates of depression symptoms of 34% [3]). A large British online panel with over 70,000 participants starting from March 2020 reported decreasing anxiety and depression symptoms during the first 20 weeks following the initial lockdown [4]. Based on the three-item UCLA Loneliness Scale, different degrees of loneliness were reported with 32.5% feeling sometimes and 18.3% often lonely exceeding figures from previous panels (28.6%, respectively 8.5% [5]). On the other hand, Kivi and colleagues [6] found no increase in loneliness among older participants. Fewer studies indicated lowered life satisfaction [7, 8]. However, estimates of online surveys are likely to be biased [9], as participants are mostly those feeling strongly affected by the pandemic or wanting

Nora Hettich nora.hettich@unimedizin-mainz.de

¹ Department for Psychosomatic Medicine and Psychotherapy, University Medical Center of the Johannes Gutenberg University Mainz, Mainz, Germany

² German Institute for Economic Research (DIW Berlin), Berlin, Germany

to contribute to its investigation and pre-pandemic scores were lacking [10, 11].

A number of longitudinal cohort studies compared prepandemic scores to those in the first wave of the pandemic. A recent meta-analysis that included 65 studies showed an increase in mental health symptoms (particularly in depression symptoms) during March and April, 2020 and a decline of symptoms during May and July, 2020 [12]. The UK Household Longitudinal Study reported an increase of clinically relevant distress from 18.9% in 2018/2019 to 27.3% in April 2020 (GHQ12 [13]). Despite the presence of considerable COVID-19-related worries, a Swedish longitudinal study found stable life satisfaction and increased self-rated health in older adults during the first wave of the pandemic [6]. Based on over 110,000 participants, the German National Cohort [14] reported a small increase of clinically relevant depression (PHQ-9: from 6.4 to 8.8%) and anxiety (GAD-7: from 4.3 to 5.7%) for participants younger than 60. Compared with pre-pandemic levels, subjective health status, as assessed by the first question of the Short Form Health Questionnaire (SF-12), improved in 32% of the sample and deteriorated in 12% of the sample. For the UK, Daly, Sutin, and Robertson [15] reported an increase of the proportion of participants with high levels of anxiety symptoms (GAD-2) in April 2020, followed by a decline in May, and stable scores through December.

Previous studies have also indicated considerable heterogeneity concerning vulnerable groups. Risk factors for distress were young age, female gender, and low income [4, 14–16]. Findings regarding other social determinants were contradictory, low education [4] and unemployment were risk factors in many studies [1], whereas an English Study identified employment and higher education as risk factors for distress [13, 15]. The inclusion of prior mental health diagnoses as a possible risk factor also appears to be important, as previous findings have been conflicting. A review and meta-analysis of longitudinal cohort studies found no evidence of increased symptom burden in participants with prior mental illness [12]. In contrast, an English longitudinal study of the general population found greater increases in anxiety and depression symptoms among participants with prior mental health diagnoses [4]. Studies comparing psychiatric patients with healthy controls reported the same effect [17-19].

This paper contributes to the important issue of how recurrent waves of the COVID-19 pandemic affect the mental health of the general population over time and who is most affected by the pandemic concerning mental distress. In contrast to previous studies comparing scores between different measurement time points, we used the changes in scores from before to the pandemic and between different pandemic waves. The paper analyses how depression and anxiety symptoms, loneliness, and life and health satisfaction changed among men and women of different age groups during the first and second wave of the COVID-19 pandemic in Germany. By identifying risk factors, the paper enables the planning and implementation of specific public health measurements.

Methods

The Socio-Economic Panel (SOEP) is the largest German household panel with about 30,000 randomly selected participants in 15,000 households running since 1984 and including all regions of Germany. It is a multidisciplinary, multi-purpose study that is carried out every year independently of specific research projects that use or intend to use the SOEP data. It is conducted in accordance with the Declaration of Helsinki and all participants give their informed consent prior to data collection. As the current study analyzed anonymized data, an ethics approval was not required. Detailed information on ethical clearance and informed consent of the SOEP and the SOEP-CoV study can be found on the websites of the German Institute for Economic Research (DIW), Berlin (https://www.diw.de/soep and https://www. soep-cov.de).

The study "socio-economic factors and consequences of the spread of coronavirus in Germany" (SOEP-CoV) assessed a random subsample of 11,999 households from April 1 to June 28, 2020 and again from January 18 to February 15, 2021 by computer-assisted telephone interviews (CATI). During the first survey assessment in 2020, there was an average of 1384 new SARS-CoV-2 infections per day across Germany, with a peak of 6029 cases. At the end of the assessment, 193,499 persons were infected with SARS-CoV-2 and 8957 persons had died in Germany. In the second assessment in 2021, the average number of new infections in Germany per day was 9890 with a peak of 19,385. At the end of this phase, 286,812 persons in Germany were infected and 18,657 had died. In 2020, a total of 6694 regular SOEP respondents answered questions about their health, attitudes toward the first few months of the COVID-19 pandemic in Germany, and their economic and family situation [10]. In 2021, a total of 6038 persons were re-interviewed during the second wave of the pandemic. The questionnaires can be accessed at https://www.soep-cov.de/Methodik/Methodology/index.php/. To maintain the representativeness of the sample, a weighting procedure was used (detailed description in supplement).

Measures

Sociodemographic information, such as age, gender, education, household income, region of residence, and information about previous medical diagnosis of depression, was either available from prior waves of the survey or assessed during the first- or second-wave interviews. Education was stratified as primary, secondary, and tertiary based on the highest level of education or vocational training according to the Comparative Analysis of Social Mobility in Industrial Nations (CASMIN). The equivalized household income covers all disposable monthly household incomes, including all types of after-tax and transfer income. Differences in household size are considered by equivalization, i.e., divided by the square root of the number of household members [20]. A previous diagnosis of depression was assessed in 2017 and 2019 by asking: "Has a doctor diagnosed a depressive disorder in the last 2 years?".

Self-report questionnaires assessed depression and anxiety symptoms (PHQ-4) in 2019, 2020, and 2021. The twoitem questionnaire PHQ-2 measures anhedonia ("Little interest or pleasure in doing things.") and depressed mood ("Feeling down, depressed, or hopeless.") over the past 2 weeks [21]. Its rating scale ranges from 0 to 6. Scores of 3 and above indicate a depressive disorder with a sensitivity of 79% and a specificity of 86% [22]. The PHQ-2 shows an internal consistency of $\alpha = 0.75$ [23]. In this sample, the internal consistency was $\alpha = 0.68$.

Anxiety symptoms were measured with the two-item GAD-2 questionnaire. It assesses whether one suffered from feeling nervous, anxious, or on the edge in the past 2 weeks and was unable to stop or control rumination [21]. The range of scores is from 0 to 6, and scores of 3 and above indicate an anxiety disorder (e.g., generalized anxiety, panic disorder, social phobia) with a sensitivity of 65%, a specificity of 88% [24], and an internal consistency of $\alpha = 0.82$ [23]. In this sample, the internal consistency was $\alpha = 0.68$.

Loneliness was assessed in 2017, 2020, and 2021 by the German version of the three-item UCLA Loneliness Scale [25]. The questions are: "How often... (1) ... do you feel that you lack companionship? (2) ... do you feel isolated from others? (3) ... do you feel left out?" Participants rated the questions without time restriction in 2017. In 2020 and 2021, they were asked to rate the questions referring to the past 2 weeks. Responses were scored on a five-point Likert scale (never, hardly ever, sometimes, often, very often). The sum score provided a loneliness scale ranging from 0 to 12, with a higher score indicating higher levels of loneliness. There is no established cut-off value for a high level of loneliness in the literature. For the descriptive analysis of this study, we set a cut-off score of 7 to indicate a high level of loneliness. A participant must score at least one item with the second highest score and consequently, frequently experiences at least one aspect of loneliness. This indicates that lack of companionship, isolation, or feeling left out, as indicators of loneliness, is a regular theme in the participant's daily life. The German version of the three-item UCLA Loneliness scales shows an internal consistency of $\alpha = 0.79$ [26]. In this sample, the internal consistency was $\alpha = 0.71$.

Satisfaction with life and with health were determined in 2019, 2020, and 2021 by the valid [27] single items "How satisfied are you currently with your life?" and "How satisfied are you with your health?", respectively. Both items were rated on a scale from 0 ("completely dissatisfied") to 10 ("completely satisfied"). In this study, dissatisfaction is indicated by scores from 0 to 3, medium satisfaction by scores from 4 to 6, and satisfaction by scores from 7 to 10.

Statistical analysis

Respondents of the SOEP were interviewed before the onset of the pandemic and twice during the pandemic. Difference scores for depression and anxiety symptoms, loneliness, and life and health satisfaction between 2019 (2017 for loneliness) and 2020 as well as between 2020 and 2021 served as dependent variables. Because the analyses focused on repeated measures of these difference scores, categorical group variables, and control for social contextual factors, three-way ANCOVAs with post hoc analyses (Tukey method) were conducted. These three-way ANCO-VAs used ANOVAs with the within-sample factor time (repeated measures) and the categorical between-samples factors sex and age groups (categorical group variables) to estimate mean differences between these three factors and their interactions which is equivalent to regression models with dummy variables [28]. Furthermore, regression models for the metric covariates pre-pandemic outcomes, education, and equivalized income (social contextual factors) were used to control for the effects of these variables [29]. In additional ANCOVAs, we controlled for pre-pandemic outcomes, for a prior self-reported depression diagnosis, and for region of residence. Effect sizes correspond to partial Eta² ($\eta_p^2 \ge 0.01$ small, $\eta_p^2 \ge 0.06$ medium, and $\eta_p^2 \ge 0.14$ large effect). Significance for statistical tests was set at p < 0.05 (two-sided). All analyses were conducted using R version 4.0.3 (packages: tidyvers [30], afe [31], lsmeans [32]).

Results

Study participants

From April 1 to June 28, 2020 during the first wave of the pandemic in Germany and from January 18 to February 15, 2021 during the second wave, 6038 participants of the regular SOEP-sample were interviewed. As shown in Table 1, the total sample included 6038 participants with a mean age of 55 years (age range 18–101 years). Sixty-one percent were female, 32.5% had tertiary education, and 80.4% of the participants lived in West Germany. The mean equivalized

Table 1	Sample	characteristic	es in 2	2021	(N = 6,038)
---------	--------	----------------	---------	------	-------------

Age in years $(N=6030)$	Μ	SD
Average age	55.2	15.7
Age groups ($N = 6030$)	Ν	%
18–29	353	5.9
30–49	1832	30.4
50-69	2595	43.0
70–101	1250	20.7
Gender ¹ ($N = 6031$)		
Male	2364	39.2
Female	3667	60.8
Education (CASMIN classification) ($N = 5913$)		
Primary	1922	32.5
Secondary	3624	61.3
Tertiary	367	6.2
Equivalized income in Euro ² ($N = 5432$)	М	SD
Average income per month	2257.0	2321.1
Household size (min. 1; max. 10)	2.51	1.36
Region of residence $(N=6031)$	Ν	%
West Germany	4850	80.4
East Germany	1181	19.6
Previous depression diagnosis ³ ($N = 5867$)		
No	5273	89.9
Yes	594	10.1

¹Diverse gender was not a selection category; ²Median=2,000.0 Euro; ³ in 2017 and 2019 participants were asked about a medical diagnosis of depression during the last 2 years; sociodemographic information (age, gender, education, region of residence) was available from the 2019 survey

household income was $2257 \in (SD = 2321.07)$ per month. About 10% of the participants reported a medical diagnosis of depression in the last 2 years before 2019 and 2017 respectively.

Descriptive course of mental distress, loneliness, and satisfaction

Table 2 shows the proportion of participants who reported scores above the cut-offs for depression and anxiety symptoms and loneliness and the distributions of life and health satisfaction before and during the first and the second wave of the pandemic. Clinically relevant symptoms of depression and anxiety were most commonly reported during the first wave (PHQ-2: 13.9%; GAD-2: 8.6%). During the second wave, this percentage decreased slightly (PHO-2: 12.1%: GAD-2: 7.9%) but did not reach pre-pandemic levels (PHQ-2: 9.7%; GAD-2: 6.8%). Loneliness scores above the cutoff increased more than fourfold during the first (from 6.1 to 27.4%) and showed a further increase during the second wave of the pandemic (31.8%). Life satisfaction decreased slightly during the first COVID-19 wave (from 82.2 to 80.8% satisfied) and continued to do so during the second (73.5%). Particularly, the percentage of participants being neither dissatisfied nor satisfied with their life increased (25.2%) while the proportion of participants being unsatisfied align with the pre-pandemic level in 2021 (1.2%). Health satisfaction increased during the first (72.9%) and declined during the second wave (67.9%) but remained above the pre-pandemic level (62.3%). Proportions of participants reporting dissatisfaction with health or neither dissatisfaction nor satisfaction declined during the first and increased during the second wave remaining below pre-pandemic levels.

Analyses of changes in mental distress, loneliness, and satisfaction

Difference scores of depression and anxiety symptoms, loneliness, and life and health satisfaction from pre-pandemic to pandemic (2020) and from the first to the second wave (2021) were analysed controlling for pre-pandemic

Table 2 Percentages of participants above the cut-off scores for depression and anxiety symptoms and loneliness and different levels of satisfaction (dissatisfied 0-3; neither dissatisfied nor satisfied 4-6; satisfied 7-10) with life and health

	Depres- siveness (PHQ-2)	Anxiety (GAD-2)	Loneliness (UCLA)	Life satisfaction	on (0–10)		Health satisfa	ction (0–10)	
	Cut-off 3 95% (CI)	Cut-off 3 95% (CI)	Cut-off 7 95% (CI)	Range 0–3 95% (CI)	Range 4–6 95% (CI)	Range 7–10 95% (CI)	Range 0–3 95% (CI)	Range 4–6 95% (CI)	Range 7–10 95% (CI)
2017/2019 ¹	9.6 (8.9; 10.4	6.7 (6.1; 7.4)	5.9 (5.3; 6.5)) 1.2 (1.0; 1.5)	16.5 (15.6; 17.5)	82.2 (81.2; 83.2)	4.4 (3.9; 4.9)	33.3 (32.1; 34.5)	62.3 (61.1; 63.6)
2020	13.8 (12.9; 14.7)	8.6 (7.9; 9.3)	27.1 (26.0; 28.3)	0.5 (0.3; 0.7)	18.7 (17.7; 19.7)	80.8 (79.8; 81.8)	2.2 (1.9; 2.6)	24.9 (23.8; 26.0)	72.9 (71.8; 74.0)
2021	12.0 (11.2; 12.9)	7.9 (7.2; 8.6)	31.6 (30.5; 32.9)	1.2 (0.9; 1.5)	25.2 (24.1; 26.4)	73.5 (72.4; 74.6)	3.2 (2.8; 3.7)	28.8 (27.7; 30.0)	67.9 (66.7; 69.1)

¹Loneliness was assessed in 2017 while the other outcomes were assessed in 2019; PHQ-2=Patient Health Questionnaire-2, scores range from 0 to 6; GAD-2=Generalized Anxiety Disorder-2, scores range from 0 to 6; UCLA=Three-Item Loneliness Scale, scores range from 0 to 12; life satisfaction=1-item-question, scores range from 0 to 10; health satisfaction=1-item-question, scores range from 0 to 10

outcome scores, equivalized income, and level of education. Table 3 shows the analyses of covariance by time (2020, 2021), gender (male, female), and age groups (18–29, 30–49, 50–69, 70–101).

The interaction effects (time \times gender) for anxiety symptoms, loneliness, and health satisfaction are presented graphically in Fig. 1a-c. With respect to anxiety symptoms and loneliness, changes were higher in women only in the first wave of the pandemic (Fig. 1a and b). The strength of decreases of anxiety symptoms during the second wave did not differ between women and men. For health satisfaction, the interaction effect was reverse. During the first wave, men and women did not differ in terms of increases in health satisfaction. However, the decrease in health satisfaction during the second wave was stronger in women (Fig. 1c). The interaction effect time \times age for health satisfaction indicates that during the first wave, younger individuals (18-29 and 30-49) differed in increases in health satisfaction from older participants (50-69 and 70-101), which was not true for decreases in the second wave (Fig. 1d).

Figure 2 shows changes from baseline scores stratified by age groups and gender during the first and second wave of the pandemic. A main effect of time was found throughout, indicating that changes from the pre-pandemic period to the first wave were different from changes between the first and the second wave of the pandemic (small effect sizes). Overall, depression and anxiety symptoms and health satisfaction increased during the first but decreased during the second wave. Loneliness increased strongly during the first and less so during the second wave. Life satisfaction decreased slightly during the first wave and decreased even more during the second wave. A main effect of gender was found with women reporting higher increases in depression symptoms and higher decreases in life satisfaction for both time periods. Considering age, participants in the youngest age group (18-29) showed the highest increases in depression and anxiety symptoms, loneliness, and health satisfaction, and the highest decreases in life satisfaction (Fig. 2). For the main effects of age groups, post hoc tests showed that anxiety symptoms increased mostly in participants aged 18-29 and 30-49. Depression symptoms increased mostly in the youngest age group (18-29). Participants aged 30-49 reported higher increases for loneliness, compared with individuals in the older age groups (50-69 and 70-101). The lowest decreases in life satisfaction were reported by older participants, which differed from persons aged 18 to 29 and 30 to 49. All effects were stable when controlling for pre-pandemic outcomes and self-reported prior medical diagnosis of depression. They also remained stable when controlling for pre-pandemic outcomes and region of residence (Tables in the supplement).

	Depressic df=4296	sion symptom 96	s (PHQ-2)	Anxiety s df = 4296	Depression symptoms (PHQ-2) Anxiety symptoms (GAD-2) $df = 4296$ $df = 4296$		Loneline	Loneliness (UCLA) df = 4049	=4049	Life sat	Life satisfaction df = 4296	1296	Health sa	Health satisfaction $df = 4296$	4296
	F	d	η_p^2	F	d	η_p^2	F	d	η_p^2	F	d	η_p^2	F	d	η_p^2
Time	70.05	70.05 < 0.001***	0.016	0.016 58.82	$< 0.001^{***}$	0.014	0.014 219.11	$< 0.001^{***}$	0.051	28.05	$< 0.001^{***}$	0.006	0.006 125.24	< 0.001***	0.028
Gender	36.14	< 0.001 ***	0.008	33.23	< 0.001***	0.008	39.40	< 0.001***	0.010	7.44	0.006**	0.002	2.08	0.149	< 0.001
Age	17.52	< 0.001***	0.012	13.86	< 0.001***	0.010	6.31	< 0.001***	0.005	6.90	< 0.001***	0.005	18.23	< 0.001***	0.013
Time × gender	0.08	0.775	< 0.001	5.65	0.017*	0.001	13.62	< 0.001***	0.003	0.22	0.635	< 0.001	5.55	0.019*	0.001
Time × age	1.10	0.347	< 0.001	0.51	0.676	< 0.001	0.44	0.721	< 0.001	0.46	0.707	< 0.001	14.57	$< 0.001^{***}$	0.010
Age \times gender	0.89	0.444	< 0.001	0.84	0.474	< 0.001	1.17	0.051	< 0.001	2.12	0.096	0.001	0.70	0.555	< 0.001
Time × gender × age	1.10	0.346	< 0.001	2.24	0.082	0.002	0.98	0.399	< 0.001	2.46	0.061	0.002	1.20	0.308	< 0.001

🖄 Springer

health satisfaction = One-item-question each



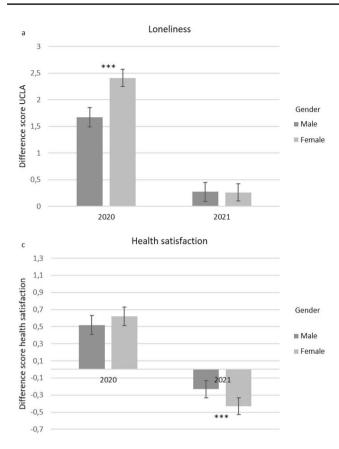
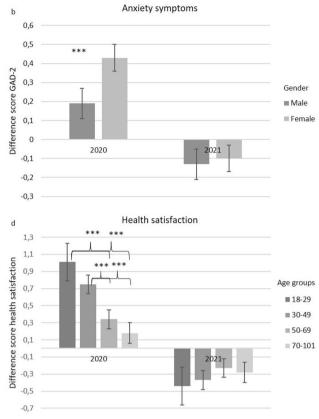


Fig. 1 Changes in outcome variables indicating significant interaction effects with time: \mathbf{a} interaction effect of time and gender for loneliness, \mathbf{b} interaction effect of time and gender for anxiety, \mathbf{c} interaction

Discussion

Unlike current meta-analyses based on cross-sectional studies [1, 3], cohort studies [13], and longitudinal studies [12] focusing on one wave of the pandemic, in a German longitudinal household panel, we found small increases of depression and anxiety symptoms during the first wave of the pandemic in 2020 as compared to the previous year and a decrease of those symptom during the second wave in 2021. The initial increase of symptoms is consistent with another large-scale German cohort study [14] and a meta-analysis of international longitudinal studies that reported small effects sizes [33]. However, we further found slightly lower depression and anxiety symptoms in the second wave of the pandemic in 2021, despite the introduction of new lockdown measures in the last 2 weeks of 2020.

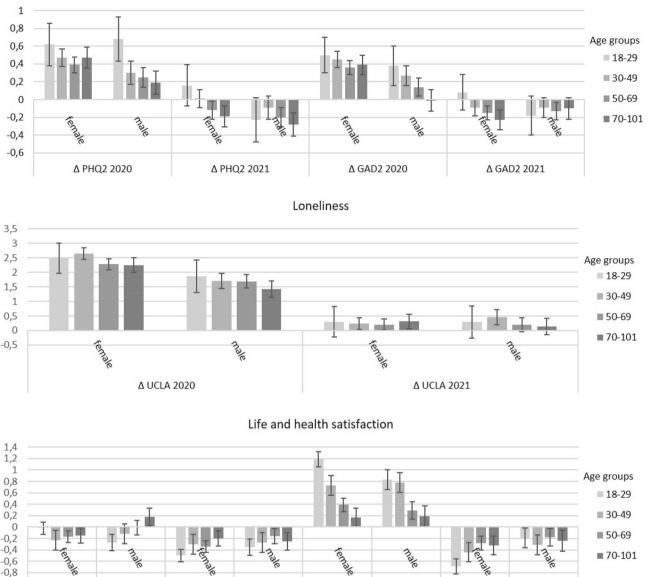
Our results also indicate considerable heterogeneity in changes in scores by age groups and gender when controlling for pre-pandemic scores, level of education, and equivalized income and further still for self-reported prior medical diagnosis of depression and region of residence. Internationally, the initial focus of public health concerns was on older



effect of time and gender for health satisfaction, d interaction effect of time and age groups for health satisfaction

people who were exposed to the greatest threat by the illness and were also expected to be more distressed by the contact restrictions of the pandemic management [34]. However, consistent with emerging evidence [3, 14, 16], depression and anxiety symptoms increased especially in young participants aged 18–49 and in women. Although women showed higher increases of anxiety symptoms during the first wave of the pandemic their decreases in the second wave did not differ from men's changes.

Consistent with a British population-based cohort [5], we did find a large increase in loneliness during the first wave of the pandemic. Unlike reported depression and anxiety symptoms, there was even a further increase during the second wave. Women in particular reported increased loneliness during the first wave, which aligned with the increase in men during the second wave. This finding is particularly interesting given that the stability of loneliness across the lifespan has been found to be high [35] and loneliness is considered a trait-like characteristic [36]. Although the UCLA loneliness scale, used in the survey, addresses trait loneliness [37], our results showed considerable increases in loneliness from pre-pandemic to pandemic period and



Depression and anxiety symptoms

Fig.2 Difference scores of depression and anxiety symptoms, loneliness, and life and health satisfaction between pre-pandemic years 2017/2019 and the first wave of the pandemic in 2020 as well as between the first and the second wave of the pandemic in 2021

2020

∆ life satisfaction

2021

Δ health satisfaction 2020

-1

∆ life satisfaction

grouped by gender and age groups. PHQ-2=Patient Health Questionnaire-2; GAD-2=Generalized Anxiety Disorder-2; UCLA=Three-Item Loneliness Scale; Life and health satisfaction=One-item-question each

Δ health satisfaction 2021

also from the first to the second wave of the pandemic. It is likely that the radical change in social reality during the pandemic affected the stability of loneliness, as it can be defined as a painfully experienced absence of social contact, belonging, or a sense of isolation and thus can be considered a major consequence of curbing social contacts as a central component of pandemic management. To determine potential long-term mental health consequences of the pandemic, loneliness will need to continue to be monitored after lockdown measures have ended. A previous publication was able to show that increased loneliness during the first lockdown in Germany in 2020 decreased again following relaxations of social distancing measures in the same year, i.e., loneliness behaved more state-like within this short period of time in a crisis situation [38]. It will be interesting to observe over an extended period of time whether loneliness stabilizes at current levels or returns completely to pre-crisis levels once the pandemic subsides and pandemic measures are lifted. In contrast to Kivi [6], our longitudinal data indicate that loneliness is indeed the strongest mental health response to the pandemic. This finding is highly relevant to public and mental health considerations as loneliness is known to constitute a risk for depression [39], anxiety, and suicidal ideation as well as for physical illness and premature death [40]. Reflecting the manifold restrictions of social, cultural, and leisure time activities and the burden of adjustment to pervasive changes of work, education, and childcare, we detected a decline of life satisfaction during the first and further during the second wave of the pandemic particularly in young people and women. These findings should be taken seriously, as life satisfaction is also an important predictor of (mental) health [8]. Therefore, support measures that target the particular stresses of young people and women during the pandemic should be implemented.

Intriguing is that we even found an initial increase regarding satisfaction with health, particularly in young people, during the first wave. This complements a Swedish study with an older sample [6]. In quality of life research, the satisfaction paradox denotes the fact that inner standards, values and norms may shift over the course of an illness, reducing the negative impact of objective factors in one's life on subjective quality of life [41]. Most likely, COVID-19 has been perceived as a significant health threat continuously taking a toll of thousands of casualties suffering from severe disease or even premature death. Thus, given the fact that the majority of the population has been spared contracting an unpredictable and potentially deadly illness, health satisfaction may have initially increased rather than declined. However, the spread of the infection in the population necessitating the second lockdown may have increased the awareness of susceptibility leading to a decline of health satisfaction. This has affected women in particular, who tend to be more health conscious than men.

Limitations

The contact restrictions of the pandemic necessitated a shift of survey mode from face-to-face in previous waves to telephone interviews during the pandemic. It is therefore possible that differences in responses before and during the pandemic were due in part to differences in survey mode (e.g., the timeframe of the loneliness scale). We used a wellestablished method to adjust the sample for selectivity by reverting to the large pre-pandemic data set. Although we believe this accounts for all important factors of selectivity, we cannot rule out the possibility that some degree of unobserved selectivity still exists due to previously unknown relevant factors.

We had only brief but validated screening instruments available. While the strength of our longitudinal study is the comparison to previous scores of the same participants, we acknowledge that scores for depression and anxiety symptoms, and satisfaction were obtained 1 year before the pandemic, while loneliness was assessed in 2017. Other aspects of the pandemic and the measures taken to control it, particularly changes in social life and activities, were not included in the analyses. Particularly with regard to the evolution of loneliness over time, further research should include the effects of social distancing and changes in relationships with friends, family, and members of one's household. In addition, the effects of socioeconomic factors, such as changes in employment and income, should be examined. We were able to control for a prior diagnosis of depression but not for other mental health disorders. Our study covers a large German community sample during the first and the second wave of the pandemic. As this most likely affected only small subsamples, we did not assess stresses by contracting or witnessing infections. We cannot rule out the possibility that adaptation to the pandemic was different in other countries with higher infection and mortality rates or a temporary breakdown of the health care system due to the pandemic.

Conclusion

Longitudinal studies are needed to understand the impact of the pandemic on mental health in the general population [10]. Our longitudinal findings suggest only small changes during the first year of the pandemic regarding the most common symptoms of depression and anxiety. The initial increase in health satisfaction, particularly among young people, may be interpreted as a shifting phenomenon in the face of the global health threat posed by the pandemic. However, the subsequent decline may also indicate the stresses of the ongoing pandemic, particularly for women. Of concern regarding future public health is the decreased life satisfaction and the large increase of loneliness. To determine mental health effects of the pandemic, it is necessary to identify the risk groups for maladjustment. Here, we found clear-cut risks for young people aged 18 to 49 and for women. A better understanding of risk profiles is an important prerequisite for targeting interventions to reduce the public mental health burden of the pandemic [42]. An important first step would be to raise awareness of the mental health burdens of the pandemic through a social marketing campaign targeting young people and women along with public health information regarding the pandemic. It would be relevant to inform these groups that depressiveness and anxiety, as well as loneliness and lack of life and health satisfaction, are relevant health conditions that should be monitored or treated

as appropriate. It should be conveyed that health is not just physical illness and medical treatment. Opportunities to have loneliness and mental distress and illness treated should be given through information about counselling and mental health services to address and ameliorate these conditions. Since women usually go for annual check-ups (especially in gynaecology), this could be an additional place to implement the information as well as screenings to detect symptoms and risk levels and thereby early treatment [43]. On a more pragmatic level, the burdens of young people (e.g., social distancing and isolation) and women (e.g., childcare and workload) need to be addressed at the policy level to find solutions to overcome these specific burdens.

Supplementary Information The online version contains supplementary material available at https://doi.org/10.1007/s00127-022-02311-0.

Acknowledgements We thank all participants and staff involved in data retrieval and management.

Author contributions All authors conceived and designed the study. TE and HK accessed and verified the underlying study data. NH analyzed the data. NH and MB interpreted the data. MB and NH drafted the manuscript. ANT, EB, PS, TE, and HK critically revised the manuscript for intellectual content. All authors had final responsibility for the decision to submit for publication.

Funding Open Access funding enabled and organized by Projekt DEAL. The data collection of the SOEP-CoV Study was financially supported by the German Federal Ministry of Education and Research. HK was funded by the Deutsche Forschungsgemeinschaft (DFG, German Science Foundation)—415809395; 427279591; 40965412 and the German Federal Ministry of Education and Research (BMBF, Grant: 01UJ1911BY). TE was funded by the German Federal Ministry of Education and Research (BMBF, Grant: 01UJ1911BY).

Availability of data and materials The analyses are based on the German Socio-Economic Panel (SOEP), an independent scientific data infrastructure established in 1984. We, as users, cannot send the data to the journal and make them publicly available, as this is against SOEP's statutes and would violate the EU General Data Protection Regulation (GDPR). However, this should not be a hurdle, as researchers from scientific institutions around the globe can access the data (free of costs) once they have signed a user contract. The scientific use file of the SOEP with anonymous microdata is made available free of charge to universities and research institutes for research and teaching purposes. The direct use of SOEP data is subject to the provisions of German data protection law. Therefore, signing a data distribution contract is the single precondition for working with SOEP data. The data distribution contract can be requested with a form which can be downloaded from: http://www.diw.de/documents/dokumentenarchiv/17/diw_01.c. 88926.de/soep_application_contract.pdf.

Declarations

Conflict of interest The authors declare no conflict of interest.

Ethical standards The Socio-Economic Panel (SOEP) is a multidisciplinary, multi-purpose study that is carried out every year independently of specific research projects that use or intend to use the SOEP data. It is conducted in accordance with the Declaration of Helsinki and all participants give their informed consent prior to data collection. As the current study analyzed anonymized data, an ethics approval was not required. Detailed information on ethical clearance and informed consent of the SOEP and the SOEP-CoV study can be found on the websites of the German Institute for Economic Research (DIW), Berlin (https://www.diw.de/soep and https://www.soep-cov.de).

Open Access This article is licensed under a Creative Commons Attribution 4.0 International License, which permits use, sharing, adaptation, distribution and reproduction in any medium or format, as long as you give appropriate credit to the original author(s) and the source, provide a link to the Creative Commons licence, and indicate if changes were made. The images or other third party material in this article are included in the article's Creative Commons licence, unless indicated otherwise in a credit line to the material. If material is not included in the article's Creative Commons licence and your intended use is not permitted by statutory regulation or exceeds the permitted use, you will need to obtain permission directly from the copyright holder. To view a copy of this licence, visit http://creativecommons.org/licenses/by/4.0/.

References

- Santabárbara J, Lasheras I, Lipnicki DM et al (2020) Prevalence of anxiety in the COVID-19 pandemic: an updated meta-analysis of community-based studies. Prog Neuropsychopharmacol Biol Psychiatry. https://doi.org/10.1016/j.pnpbp.2020.110207
- Necho M, Tsehay M, Birkie M et al (2021) Prevalence of anxiety, depression, and psychological distress among the general population during the COVID-19 pandemic: a systematic review and meta-analysis. Int J Soc Psychiatry. https://doi.org/10.1177/00207 640211003121
- Salari N, Hosseinian-Far A, Jalali R et al (2020) Prevalence of stress, anxiety, depression among the general population during the COVID-19 pandemic: a systematic review and metaanalysis. Glob Health 16:e1–e11. https://doi.org/10.1186/ s12992-020-00589-w
- Fancourt D, Steptoe A, Bu F (2021) Trajectories of anxiety and depressive symptoms during enforced isolation due to COVID-19 in England: a longitudinal observational study. Lancet Psychiatry 8:141–149. https://doi.org/10.1016/S2215-0366(20)30482-X
- Bu F, Steptoe A, Fancourt D (2020) Who is lonely in lockdown? Cross-cohort analyses of predictors of loneliness before and during the COVID-19 pandemic. Public Health 5:31–34. https://doi. org/10.1016/j.puhe.2020.06.036
- Kivi M, Hansson I, Bjälkebring P (2021) Up and about: older adults' well-being during the COVID-19 pandemic in a Swedish Longitudinal Study. J Gerontol Ser B 76:e4–e9
- Gawrych M, Cichoń E, Kiejna A (2021) COVID-19 pandemic fear, life satisfaction and mental health at the initial stage of the pandemic in the largest cities in Poland. Psychol Health Med 26:107–113. https://doi.org/10.1080/13548506.2020.1861314
- Gonzalez-Bernal JJ, Rodríguez-Fernández P, Santamaría-Peláez M et al (2021) Life satisfaction during forced social distancing and home confinement derived from the COVID-19 pandemic in Spain. Int J Environ Res Public Health 18:e1–e10. https://doi.org/ 10.3390/ijerph18041474
- Schnell R, Smid M (2020) Methodological problems and solutions in sampling for epidemiological COVID-19 research. Surv Res Methods 14:123–129. https://doi.org/10.18148/srm/2020.v14i2. 7749
- 10. Kühne S, Kroh M, Liebig S, Zinn S (2020) The need for household panel surveys in times of crisis: the case of SOEP-CoV. Eur

2490

Surv Res Assoc Southampt 14:195–203. https://doi.org/10.18148/ srm/2020.v14i2.7748

- Petzold MB, Bendau A, Plag J et al (2020) Risk, resilience, psychological distress, and anxiety at the beginning of the COVID-19 pandemic in Germany. Brain Behav. https://doi.org/10.1002/brb3. 1745
- Robinson E, Sutin AR, Daly M, Jones A (2021) A systematic review and meta-analysis of longitudinal cohort studies comparing mental health before versus during the COVID-19 pandemic. Psychiatry Clin Psychol. 7:547
- Pierce M, Hope H, Ford T et al (2020) Mental health before and during the COVID-19 pandemic: a longitudinal probability sample survey of the UK population. Lancet Psychiatry 7:883–892. https://doi.org/10.1016/S2215-0366(20)30308-4
- Peters A, Rospleszcz S, Greiser KH et al (2020) The impact of the COVID-19 pandemic on self-reported health. Dtsch Aerzteblatt Online 117:861–867. https://doi.org/10.3238/arztebl.2020.0861
- Daly M, Sutin AR, Robinson E (2020) Longitudinal changes in mental health and the COVID-19 pandemic: evidence from the UK Household Longitudinal Study. Psychol Med. https://doi.org/ 10.1017/S0033291720004432
- Niedzwiedz CL, Green MJ, Benzeval M et al (2021) Mental health and health behaviours before and during the initial phase of the COVID-19 lockdown: longitudinal analyses of the UK Household Longitudinal Study. J Epidemiol Community Health 75:224–231
- Hao F, Tan W, Jiang L et al (2020) Do psychiatric patients experience more psychiatric symptoms during COVID-19 pandemic and lockdown? A case-control study with service and research implications for immunopsychiatry. Brain Behav Immun 87:100–106. https://doi.org/10.1016/j.bbi.2020.04.069
- Belz M, Hessmann P, Vogelgsang J et al (2022) Evolution of psychosocial burden and psychiatric symptoms in patients with psychiatric disorders during the COVID-19 pandemic. Eur Arch Psychiatry Clin Neurosci 272:29–40. https://doi.org/10.1007/ s00406-021-01268-6
- Brosch K, Meller T, Pfarr J-K et al (2022) Which traits predict elevated distress during the Covid-19 pandemic? Results from a large, longitudinal cohort study with psychiatric patients and healthy controls. J Affect Disord 297:18–25. https://doi.org/10. 1016/j.jad.2021.10.017
- Stand DW, Rising WIK (2011) An overview of growing income inequalities in OECD countries: main findings. Divided we stand: why inequality keeps rising. OECD Publ
- Kroenke K, Spitzer RL, Williams JBW, Löwe B (2009) An Ultrabrief screening scale for anxiety and depression: the PHQ-4. Psychosomatics 50:613–621. https://doi.org/10.1016/s0033-3182(09) 70864-3
- 22. Löwe B, Kroenke K, Gräfe K (2005) Detecting and monitoring depression with a two-item questionnaire (PHQ-2). J Psychosom Res 58:163–171
- 23. Löwe B, Wahl I, Rose M et al (2010) A 4-item measure of depression and anxiety: validation and standardization of the Patient Health Questionnaire-4 (PHQ-4) in the general population. J Affect Disord 122:86–95
- Kroenke K (2007) Anxiety disorders in primary care: prevalence, impairment, comorbidity, and detection. Ann Intern Med 146:317–325

- Hughes ME, Waite LJ, Hawkley LC, Cacioppo JT (2004) A short scale for measuring loneliness in large surveys: results from two population-based studies. Res Aging 26:655–672
- Brähler E, Zenger M, Kemper CJ (2015) Psychologische und sozialwissenschaftliche Kurzskalen: standardisierte Erhebungsinstrumente f
 ür Wissenschaft und Praxis. MWV
- Thieme P, Dittrich DAV (2015) A life-span perspective on life satisfaction. SOEPpapers Multidiscip Panel Data Res Dtsch Institutfür Wirtsch DIW Berl 775
- 28. Pedhazur EJ (1982) Multiple regression in behavioral research: Prediction and explanation. N Y Holt Rinehart Winson
- 29. Rutherford A (2001) Introducing Anova and Ancova: a GLM approach. SAGE
- Wickham H, Francois R, Henry L, Müller K et al (2015) Dplyr Gramm Data Manip R Package Version 04 3
- Singmann H, Bolker B, Westfall J, et al (2015) afex: Analysis of factorial experiments. R Package Version 013–145
- Lenth RV (2016) Least-squares means: the R Package Ismeans. J Stat Softw 69:1–33. https://doi.org/10.18637/jss.v069.i01
- Prati G, Mancini A (2021) The psychological impact of COVID-19 pandemic lockdowns: a review and meta-analysis of longitudinal studies and natural experiments. Psychol Med. https://doi. org/10.1017/S0033291721000015
- 34. García-Álvarez L, de la Fuente-Tomás L, García-Portilla MP et al (2020) Early psychological impact of the 2019 coronavirus disease (COVID-19) pandemic and lockdown in a large Spanish sample. J Glob Health. https://doi.org/10.7189/jogh.10.020505
- Mund M, Lüdtke O, Neyer FJ (2020) Owner of a lonely heart: the stability of loneliness across the life span. J Pers Soc Psychol 119:497–516. https://doi.org/10.1037/pspp0000262
- Mund M, Freuding MM, Möbius K et al (2020) The stability and change of loneliness across the life span: a meta-analysis of longitudinal studies. Personal Soc Psychol Rev 24(1):24–52
- Tam KYY, Chan CS (2019) The effects of lack of meaning on trait and state loneliness: correlational and experience-sampling evidence. Personal Individ Differ 141:76–80. https://doi.org/10. 1016/j.paid.2018.12.023
- Entringer TM, Gosling SD (2021) Loneliness during a nationwide lockdown and the moderating effect of extroversion. Soc Psychol Personal Sci. https://doi.org/10.1177/19485506211037871
- 39. Cacioppo JT, Hawkley LC, Thisted RA (2010) Perceived social isolation makes me sad: 5-year cross-lagged analyses of loneliness and depressive symptomatology in the Chicago Health, Aging, and Social Relations Study. Psychol Aging 25:453
- Beutel ME, Klein EM, Brahler E et al (2017) Loneliness in the general population: prevalence, determinants and relations to mental health. BMC Psychiatry 17:1–7. https://doi.org/10.1186/ s12888-017-1262-x
- 41. Herschbach P (2002) The "Well-being paradox" in quality-of-life research. Psychother Psychosom Med Psychol 52:141–150
- 42. Williams CY, Townson AT, Kapur M et al (2021) Interventions to reduce social isolation and loneliness during COVID-19 physical distancing measures: a rapid systematic review. PLoS ONE 16:e0247139
- Deeks A, Lombard C, Michelmore J, Teede H (2009) The effects of gender and age on health related behaviors. BMC Public Health 9:213. https://doi.org/10.1186/1471-2458-9-213